$\begin{array}{c} Full \, Spectrum \\ Sanctuary \, C \, {\rm by \, Clearlight}^* \end{array}$







Features

Therapeutic Far Infrared Heaters

Clearlight's exclusive True Wave Far Infrared heaters are the only patented low EMF heaters on the market. True Wave combination carbon/ceramic low EMF / low ELF heaters surround you in healing infrared heat.

True Wave® Full Spectrum Heaters

Our full spectrum near, mid and far infrared heaters deliver over 20 times the power of the nearest leading competitor. Our patented heating system allows for the deepest penetration with peak performance for the best results.

Doctor Designed Ergonomic Bench

Relax in comfort with our reversible bench. The extra deep bench is ergonomic on one side and flat on the other for maximum comfort. The bench can be flipped at any time.

Italian Inspired Design & Glass Roof

The open feel and beautiful design of your Sanctuary sauna will compliment every room.

Beautiful Accent Lights

Energy efficient LED lights highlight the beauty of your sauna while providing gentle ambient lighting.

Charging & Audio Station

Charge your smart device inside the sauna and connect your favorite audio device with Bluetooth or the included MP3 jack.

Built-in Ergonomic Backrest

Relax close to the soothing infrared heat against the Chiropractor designed built-in ergonomic backrest.

Combination Door Handle/Tablet Cradle For Easy Media Viewing

Place your tablet on the door handle for easy viewing of your favorite shows or movies.

Exclusive Under Floor Foot Heater

All Clearlight Sanctuary Saunas include a heater underneath the wood floor to enhance your sauna session.



Enhanced Audio Sound System Bluetooth and AUX inputs makes it easy to connect and listen to your audio devices.



Digital Keypad Controls

Digital keypad controls temperature, time, lights, heater intensity and reservation mode.



Chromotherapy

upgraded with our therapeutic

Chromotherapy. Choose from one

of twelve colors or auto-cycle

through all color tones.

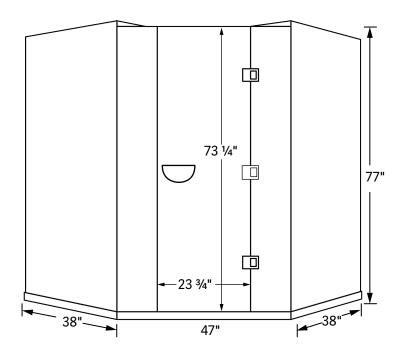


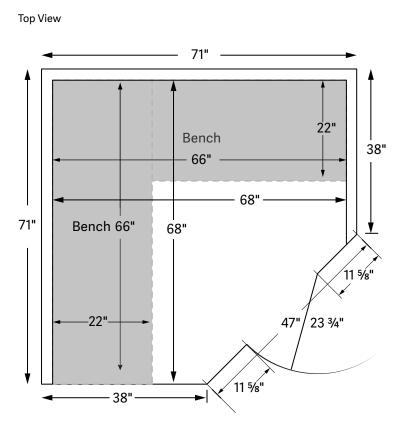
Smart Device Control (Optional) Your Sanctuary sauna comes

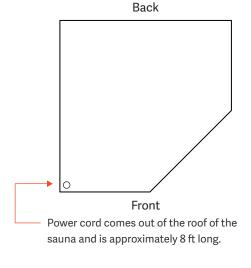
Log in from your smart device and remotely operate your sauna.

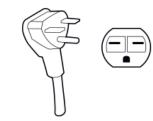


$\begin{array}{c} Full \, Spectrum \\ Sanctuary \, C \, {\rm by \, Clearlight}^{\circ} \end{array} \end{array}$









240v / 15 Amp Electrical Circuit Required NEMA 6-15p

Specifications



S

$\begin{array}{c} Full \, Spectrum \\ Sanctuary \, C \, {\rm by \, Clearlight}^{\circ} \end{array} \end{array}$

Individual panel sizes laying flat in inches

Panel	Length	Width	Height	
Roof	66 ¼	66 1⁄4	3	
Floor	65 x 2 35 x 2 (Front)		45 %	
Left Side	75 1⁄2	38 1⁄4	4	
Right Side	75 1⁄2	38 1⁄4		
Back Wall (Left)	75 1⁄2	68 1⁄4	4 ³ ⁄4	
Back Wall (Right)	75 ½	66 1⁄4	4 3⁄4	

Panel	Back	Side	Front	Height
Floor	65 (x2)	35 (x2)	45 %	2 1/2

Electrical Wire Requirements:

15 amp saunas are 14 AWG

20 amp saunas are 12 AWG

Single phase / 3 wire: 2x live/ground - for 240v

Additional Information

Recommended Clearance 4" all around if enclosing

Glass Roof W: 34" D: 34" L: 45 ½" H: 8mm

Bench Weight Limit 350 lbs per person

Add On

• Can't have both upgrade heater and Red Light simultaneously

Surface Requirements Make sure sauna is placed on a level surface

Add-Ons

If you purchase an upgrade heater or Red Light Therapy unit to place in your sauna, your electrical requirements change to the following required plug: **240V / 20AMP Electrical circuit required. NEMA 6-20p**

